

DYNAMIC 3 HOUR LABEL FIRE VERTICAL MOUNT


MODEL 53C(CR,CO)VD • C TYPES

• UL 555 & CAN/ULC-S112 Classified Dynamic Fire Damper, 3 Hr. Label (File # R25565).

- NFPA 80, 90A & 101 compliant.
- NBC and IBC building codes compliant.









TYPE C

TYPE CR

TYPE CO

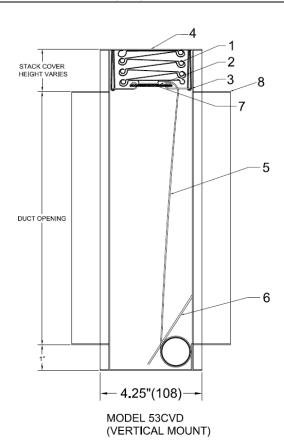
STANDARD CONSTRUCTION

DEPTH: 4 1/4" (108).

FRAME: Roll formed 20 Ga. galvanized steel with hemmed edge.

BLADE: Roll formed 22 Ga. galvanized steel. Interlocking curtain type blade.

FUSIBLE LINK: 165°F (74 C).



FIRE DAMPER COMPONENTS

5. Constant Force Spring 1. Blade 2. Fusible Link Assembly

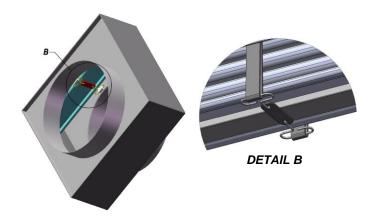
6. Lock Ramp

7. Blade Stiffener

8. Duct Connection Collar

OPTIONAL CONSTRUCTION

- ☐ Factory supplied Sleeve (Required for all multiple section sizes; collars will be fastened to sleeve ends).
- □ 212°F (100 C) Fusible Link.
- □ 1½" x 1½" Retaining Angles.



DYNAMIC CLOSURE RATINGS:

- 2000 fpm (10.2 m/s) on all sizes.
- 5000 fpm (25.4 m/s) with size limitations (contact factory).
- 4" w.g. (1kPa) maximum pressure on all sizes.

MAINTENANCE RECOMMENDATIONS:

NFPA 80 advises that fire dampers be inspected and tested 1 year after installation, then every 4 years minimum (6 years for hospitals). More frequent inspections may be required due to system use and air conditions, or applicable local codes.

NOTES:

These dynamic dampers are UL/ULC approved for use in HVAC systems where the fans remain on in the event of a fire.

3 hr. labeled fire dampers are suitable for use in fire separations with a fire resistance rating of 4 hours or less.

dampers must be installed in accordance manufacturer's instructions. Refer to Alumavent installation instructions for details.

Dimensions are shown in inches (mm).

3. Link Strap

4. Frame



DYNAMIC 3 HOUR LABEL FIRE VERTICAL MOUNT

MODEL 53C(CR,CO)VD • C TYPES

TYPE C (SQUARE/RECTANGULAR COLLAR)

Min. Size: 4" x 4" (102 x 102). Max. Size: Single Section

> Vertical mount: 22" x 20" (559 x 508). Multiple Section (See *NOTE below) Vertical mount : 70" x 43" (1778 x 1092), 46" x 68" (1168 x 1727) or 94" x 20"

(2388 x 508).

Contact factory for horizontal mount.

TYPE CR (ROUND COLLAR)

Min. Size: 4" (102) diameter. Max. Size: Single Section

Vertical mount: 20" (508) diameter. Multiple Section (See *NOTE below) Vertical mount: 43" (1092) diameter.

Contact factory for horizontal mount.

TYPE CO (OVAL COLLAR)

Min. Size: 5" x 4" (127 x 102) oval.

Max. Size: Single Section

Vertical mount: 22" x 20" (559 x 508) oval. Multiple Section (See *NOTE below) Vertical mount: 70" x 43" (1778 x 1992),

46" x 68" (1168 x 1727) or 94" x 20" (2388 x 508)

oval.

Contact factory for horizontal mount.

*NOTE: All multiple section sizes require a factory sleeve. Collars will be fastened to sleeve ends.

SEE 3 HOUR DYNAMIC TYPE C SIZING CHART SC53CD FOR OVERALL DAMPER DIMENSIONS.

REF.#	QTY.	DUCT SIZE Ø / WxH	MOUNT (V only)	ACCESSORIES
			V	
			V	
			V	
			V	
			V	
			V	
			V	

PROJECT NAME:	ENGINEER:	
CONTRACTOR:	SUBMITTAL DATE:	